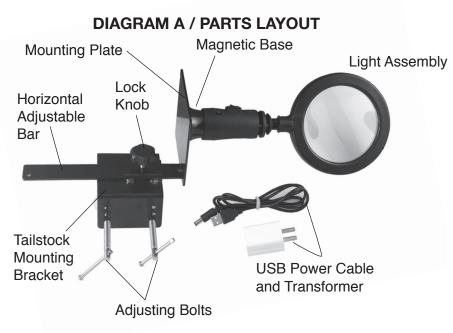
Magnetic Lathe Light


Kit Features:

- · Mounting bracket easily mounts to tailstock of any lathe
- · Includes 14 Bright white LEDs
- · Design produces no shadows
- · 4" glass with 3X Magnification
- Use USB style power transformer
- or 2ea AAA batteries (not supplied)
- Magnetic Light base connects to mounting Bracket or any other metal surface



DIAGRAM B / POWER OPTIONS






Mounting Instructions:

Place the Mounting bracket to straddle the tailstock. Tighten firmly with tightening bolts. Attach the light fixture to the mounting plate. Position the magnifier light at a comfortable working height by adjusting the position using any of the features shown in Dia. A.

If the tailstock has a round profile, slide a flat piece of wood on top for the bracket to rest on.

Wood Insert





Made in Taiwan